





FEBRUARY 8/11 2024

The way of the Champions





Live Web: www.wsk.it

motorsport.com

Mini Gr.3 - Mini Gr.3 Under 10 -Race Director Events' Notes
















ITALIAN











THE OFFICIALS DURING THE EVENT



Stewards of the event — Mr . Oronzo Di Bari Mr. Phlippe lackman

<u>Technical Delegate</u> Mr. Giuseppe Nunziante

Mr. Mario Pacella

Race Control

Mr. Marco Carlino Mr. Alessandro Ferrari





Mini Gr.3- Mini Gr.3 Under 10 - Race Distance

Heats 09 Laps

Prefinal 10 Laps

Final 10 Laps









You must use <u>YOUR</u> Transponder and UNILOG during <u>each session!!</u>
(Practice, Warm up, Heats and Races)



QUALIFYING PRACTICE SESSIONS

In accordance to the timing,

1 Qualifying Practice session
is scheduled.

(06 MINUTES)

If a Driver stops in the Repairs Area or in the Servicing Park, it will be <u>final</u>. He/she shall not be allowed to start again.



The Race Director retains the right to suspend or stop any session - including with the use of the Red Flag - if one or more drivers are deemed to conduct themselves in an incorrect or dangerous manner which may also affect other drivers on the circuit.



RDSS Karting 2024 - Art.17 -F Starting Grid. Access to the "Pre-Grid" will end five (5) minutes before the time scheduled for the start of the Race. Any kart which has not taken its position on the "Pre-Grid" at that moment shall not be allowed to do so.



LIMIT FOR THE MECHANICS' ASSISTANCE

Before the start of the Heats/Race

3 MINUTES before the scheduled start time, the Mechanics must leave the Assembly Area.



INFORMATION Sporting Regulation

• If a Driver starts from the Assembly Area after the intervention of a Mechanic, he will take the start from the back of the formation, irrispective of the number of the Formation Laps.





→ No stops

• > No zigzag driving behavior for warm up of tyres

No tyre warming from the RED LINE to the Starting Area



RDSS Karting 2024 - Norme Generali – Art.18



Pushers are not allowed to help Drivers once they have crossed the line established at the exit of the "Pre-Grid".

- If the kart is to stop on track for any reason, the Driver shall only have a singular attempt to restart, after which the kart is to be moved in a safe location.

Any unsafe rejoining of the track will be reported to the Stewards. In any case, the rejoining of the track must be done on the kart's own power and at no instance is the Driver to leave his seat to push the kart to restart

FORMATION LAP - TYRE WARMING



During the formation lap it is forbidden to overtake another Driver under pain of a penalty inflicted by the Stewards (5 seconds or disqualification from the Heat)

SAFETY REASON - Tyre warming only is only permitted if the entire width of the track is not used

STARTING PROCEDURE




It's forbidden to overtake from Red Line to Starting Line –Yellow Line

STARTING PROCEDURE

FORMATION LAP





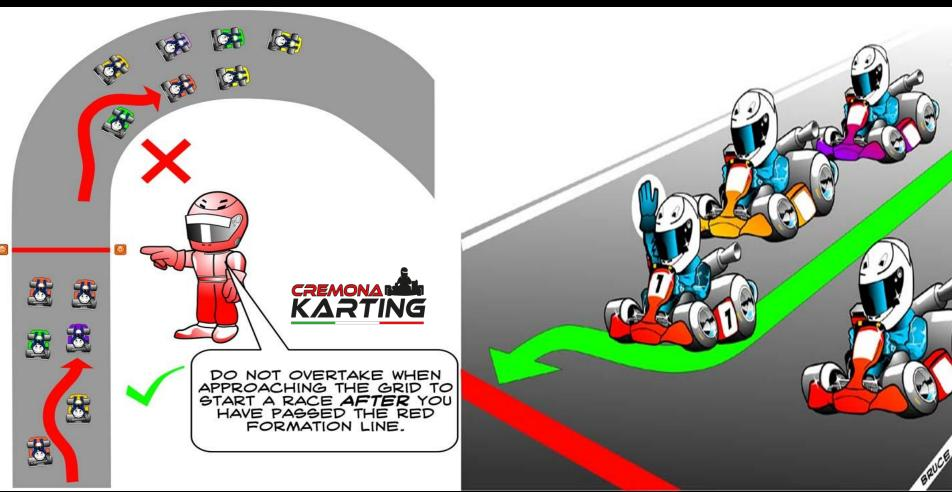
YELLOW LINE







RED LINE







SLOW SPEED



TRAM LINES

THESE ARE THE
TWO WHITE LINES
THAT RUN DOWN THE
TRACK LIKE A
RAILWAY LINE ON
THE STARTING GRID.






SLOW SPEED













MINI Gr.3 - U10

Starting Line

JUMP START + 3 or 10 sec

N.1 Pole Position








SLOW SPEED



Only when the lights are OFF you can move out of the lines





START




Time penalty-Starting procedure

For driving out of the start corridor before the lights have been switched off

- Penalty of 03 seconds for partly crossing the corridor
- Penalty of 05 seconds for completely fetting out of the corridor



Additional Formation Lap





REPAIR AREA IN



SHOW YOUR ARMS IF YOU WANT GO IN PARC FERME' OR REPAIR AREA



REPAIR AREA IN





ENTRY


NEUTRALISATION

DURING A HEAT / RACE



NEUTRALISATION DURING A HEAT / RACE





ONE SINGLE LINE BEHIND THE LEADER
SLOW SPEED
NO OVERTAKE






YELLOW FLAG IMMOBILE

1 LAP TO RESTART



GREEN FLAGOVERTAKE AFTER CROSS THE FINISH LINE

RESTART

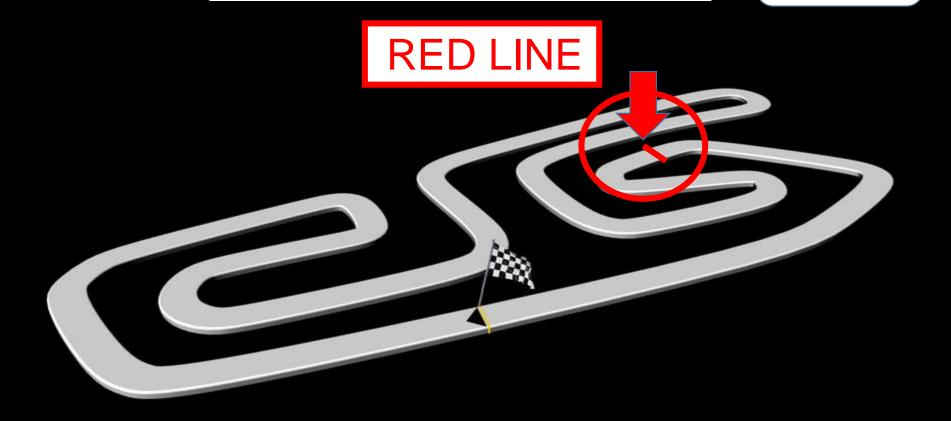






RED FLAG






With slow speed back to the Parc Ferme'or near MP 8/9 — Red Line

FLAGS & INFORMATION







FRONT FAIRING

The black flag with an orange disc will not be shown to a driver if his front fairing is no longer in the correct position.

If the judge of fact reports that the front fairing on one or more karts was no longer in the correct position when the "black and white chequered flag" was waved and the kart(s) concerned crossed the finish line, a time penalty of <u>03 seconds</u> will be imposed on the driver(s) concerned. This time penalty is not susceptible to appeal.





NO PRIVATE ON BOARD CAMERA





UNDER INVESTIGATION


- If the driver don't respect the Sporting Regulation
- If the driver have caused a collision
- If the driver don't respect flag signalling

The Race Control show the panel UNDER INVESTIGATION

165



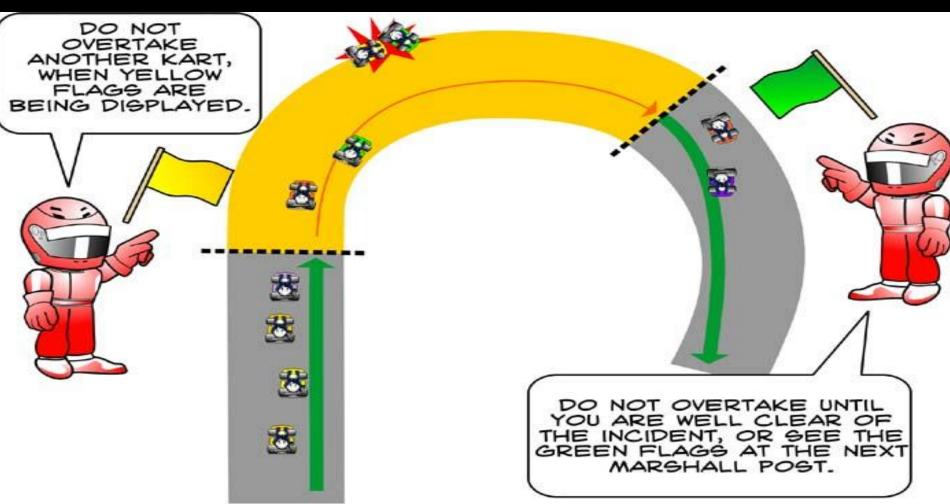
•DURING PREFINAL & FINAL DRIVER LAPPED OR BEFORE LAPPED



165


YELLOW FLAG







SHOWS ONLY
ONCE
AND THE DRIVER
MUST TO THE
REPAIR
IMMEDIATELY!







•In the case of a "WET RACE", the choice of tyres will be left to the appreciation of the Drivers; The Race Director reserving the right to use the Black Flag if the deems that a Driver's kart is fitted with the wrong set of tyres and that the Driver is too slow and dangerous for other Drivers .The use of "SLICK" tyres is therefore mandatory in any other case .





Only for the Final, starting grid on track Kart, Driver and Mechanic



We wish you a very good weekend